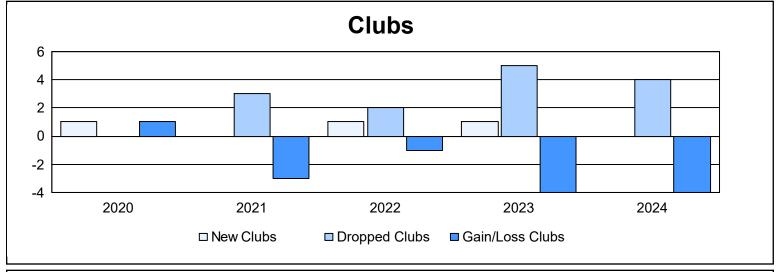
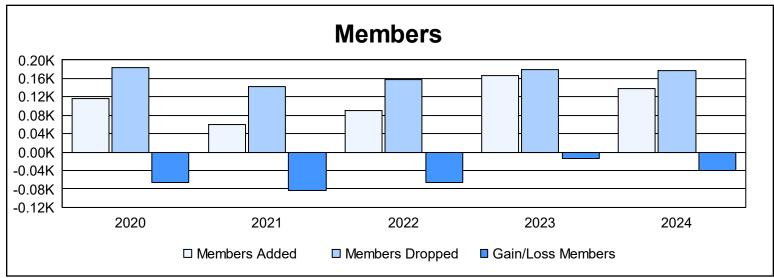
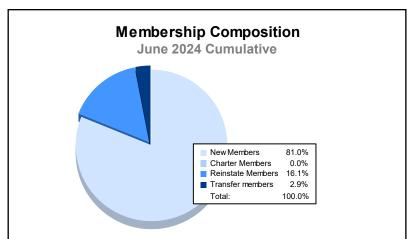
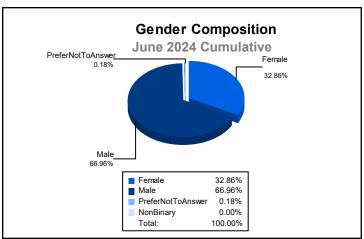
District 16 N As of June 2024 Cumulative

Year	New Clubs	Dropped Clubs	Gain/ Loss Clubs	New Members	Charter Members	Reinstate Members	Transfer Members	Total Member Added	Total Members Dropped	Gain/ Loss Members
2019-2020	1	0	1	61	26	26	4	117	183	-66
2020-2021	0	3	-3	39	0	18	2	59	142	-83
2021-2022	1	2	-1	65	20	3	2	90	157	-67
2022-2023	1	5	-4	138	26	2	1	167	180	-13
2023-2024	0	4	-4	111	0	22	4	137	178	-41
Average	1	3	-2	83	14	14	3	114	168	-54









MBR0065 Page 2 of 2 8/14/2024 5:22:49PM